Satbari, Chattarpur, New Delhi - 110 074

SUMMER HOLIDAY HOME ASSIGNMENT – (2016)

CLASS - KG

Note: All the homework consists of 20 marks each. So it is important to do homework (HHA). Use a separate notebook for each. Monthly Test in the second week of July, 2016.

- 1. Do Yoga exercises everyday. Pranayam and Surya Namaskar)
- 2. Wish your family members 'Good Morning', 'Good Afternoon', 'Good Evening'.
- 3. Speak in English at home. Use the magic words 'PLEASE', 'SORRY', 'THANK YOU', 'EXCUSE ME'.

ENGLISH

- 1. Write capital alphabets A to Z 10 times
- 2. Write small alphabets from a to z 20 times in the notebook.

Activity

- 1. Learn and write spellings of your name in note book 15 times.
- 2. Learn any one poem/rhyme in English
- 3. Collect the pictures related to the alphabets and paste it on the chart.

MATHS

- ❖ Learn and write counting (1 to 50) 20 times in a note book.
- Opposites: Paste pictures on a chart paper.
 - Big small, hot cold, up down, long short, happy sad.
- On a chart paper write numbers 1 to 10 and paste the pictures according to the numbers.
- Paste the pictures of different shapes like Triangle, Square, Cube, Oval, Rectangle.
- ❖ What comes after and between (1 to 50)

EVS

- Draw and learn the body parts.
- Draw and colour a rainbow.
- Stick five pictures of wild animal and domestic animal.
- Visit a doll museum with your family members and draw a beautiful doll.

<u>HINDI</u>

- अ से अः तक स्वरों को लिखने का अभ्यास करें । दस बार लिखें
- क से ज्ञ तक के वर्णों को सुन्दर चार्ट बनाओ।
- हिन्दी की किन्ही 5 कविताओं को याद करो।
- क से ड0 तथा च से ञ तक सुन्दर—सुन्दर लिखने का अभ्यास करें (पाँच बार लिखें।)
- कोई एक कविता का सुन्दर चार्ट चित्र सिहत बनायें।
- पाँच पेज़ सुलेख लिखें।

ART: Make two stick puppets and any one beautiful object using empty match box

Drink lots of water, nimbu – pani, eat lots of fruits, salad and healthy food. Enjoy your holidays. Have Fun!

- 1. Parents are requested to please check their wards homework.
- 2. Please send beautiful charts for dance room and Computer Lab.

- (i) Blood group (ii) Eye sight (iii) Height and weight
- (iv) dental check-up and submit the report to class teacher.

Satbari, Chattarpur, New Delhi – 110 074

SUMMER HOLIDAY HOME ASSIGNMENT – (2016)

Note: All the homework consists of 20 marks each. So it is important to do homework (HHA). Use a separate notebook for each. Monthly Test in the second week of July, 2016.

- 1. Do Yoga exercises everyday. Pranayam and Surya Namaskar)
- 2. Wish your family members – 'Good Morning', 'Good Afternoon', 'Good Evening'.
- 3. Speak in English at home. Use the magic words – 'PLEASE', 'SORRY', 'THANK YOU', 'EXCUSE ME'.

ENGLISH

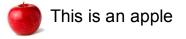
1)	Revise A to Z, a to z and cursive letters
	Aa Bb Cc Dd Ee Ff

..... Xx Yy Zz

2) Revise the sound words.

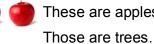
Cat, can, bin, bun, bus, pot, hot, pet, met,(a, e, i, o, u)

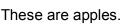
- 3) Cursive writing -I – do one page daily.
- 4) Make a chart – opposites
- 5) This is. That is – Write ten sentences and draw pictures.













6) Make a chart of poems

That is a tree

Roll No. 1 to 8 A happy child/ After a bath

Roll No. 9 to 16 -One Little Kitten/ Once I saw a Little Bird

Roll No. 17 to 25 -Merry Go Round

- Make a chart of +ing words (playing, jumping) (20 words) 7)
- 8) Read story books, Champak, Children's World

MATHS

Make separate note book for HHA

- 1. Write number 1 to 100
- 2. Practice daily
 - (a) Increasing Order and Decreasing Order (1 to 10)
 - (b) Sums of simple additions & subtractions e.g.

- 3. Make a chart of number names from 1 to 50. Practice numbers names 1 to 100 in HHA note book
- 4. Make a chart of pictures of different shapes.
- 5. Learn tables and make chart 0 to 5.

HINDI

- 1. अ से अः तथा क से ज्ञ तक वर्णमाला कॉपी पर 5 बार लिखे।
- 2. अ, आ, इ, ई की मात्रा वाले दस-दस भाब्द कॉपी पर लिखें।
- 3. चित्र तथा उनके नाम चार्ट पर लिखें तथा चित्र बनाकर रंग भरे अ, आ, इ, ई की मात्रा वाले शब्दों का चार्ट बनाएँ।
- 4. पाठ्य पुस्तक की किसी एक कविता को चार्ट पर लिखें तथा उसका चित्र बनाएँ।
- 5. पाठ्य पुस्तक को रोज पढे। छोटी–छोटी कहानी की पुस्तक पढे।

E.V.S.

- 1. Show a growing tree by using natural bark, leaves, and flower on a chart.
- 2. Paste your recent photograph on a chart and label your all the body parts.
- 3. Learn the spellings of chapter 1, 2 and 3.
- 4. Make a chart of a dancing girl or boy for dance room.
- 5. Draw one or many musical instrument on a chart.

SUPW: Draw a flower basket on a thermacol sheet & decorate it using glitters and thermacol balls.

Drink lots of water, nimbu – pani, roohafza, eat lots of fruits, salad and healthy food.

Go for a walk in the park, visit your grandparents and enjoy your holidays. Have Fun!

- (i) Blood group (ii) Eye sight (iii) Height and weight
- (iv) dental check-up and submit the report to class teacher.

Satbari, Chattarpur, New Delhi – 110 074

SUMMER HOLIDAY HOME ASSIGNMENT – (2016) CLASS - II

Note: All the homework consists of 20 marks each. So it is important to do homework (HHA). Use a separate notebook for each. Monthly Test in the second week of July, 2016.

- 1. Do Yoga exercises everyday. Pranayam and Surya Namaskar)
- 2. Wish your family members 'Good Morning', 'Good Afternoon', 'Good Evening'.
- 3. Speak in English at home. Use the magic words 'PLEASE', 'SORRY', 'THANK YOU', 'EXCUSE ME'.

1. ENGLISH

- 1. Cursive Writing II. Do one page daily.
- 2. Marigold Reader 2 Read Unit 1 to 6. Learn difficult and write (3 x).
- 3. Write difficult words Unit 1 to 4 (separate note book)
- 4. Write word meanings Unit 1 to 4 (five from each lesson)
- 5. Make a beautiful chart of the poem:

(Roll No. 1 to 8) - First Day at School/ Rain

(Roll No. 9 to 16) - I am Lucky

(Roll No. 17 to 25) - Smile/ Zoo manners.

- 6. Past forms of (15 doing words) Make a chart Opposites or Gender
- 7. Write article, poem or jokes for your school magazine.
- 8. Read story books, champak, children's world.

2. MATHS

Use a separate HHA note book.

- 1. Make a chart of things that are found in pairs.
- 2. Make a chart of pictures of object that are round, that are long, can roll, that can slide
- 3. Do 5 sums of addition, subtraction of 3 digits daily (borrowing carry over).
- 4. Make beautiful designs with bindi.
- 5. Make a chart of ORDINAL NUMBERS.
- 6. Make chart and learn tables 0 to 10.

SUBJECT: EVS & GK

Note: All the homework consist of 20 marks each. So its important to do the HHA (home work)

General Knowledge

(A) In the project file collect and paste the information of our country India.

National symbols, National Fruit, bird, tree, flag emblem, game, river, anthem, song, sweet, flower, languages and how many states.

(B) Who is your favourite cartoon character? Make a chart. Paste its pictures and write few lines on it.

ENVIRONMENTAL STUDIES

- (A) Learn spellings of lesson Number 1, 2, 3, 4. Write the spellings 3 times each. Ready for the spell test after vacations.
- (B) Project in project file on 'good touch' and 'bad touch'.
- (C) Model on living things and non living thing OR natural things and manmade thing.

SUBJECT: HINDI

Use a separate HHA note book for Hindi

- अपनी पाठ्य पुस्तक की किसी एक कविता को चार्ट पर चित्र सिहत बनाएँ।
- 2 ऊँट चला कविता को कॉपी पर लिखें। चित्र सहित
- 3 मात्राओं के अभ्यास के लिए बारहखड़ी कॉपी पर लिखकर अभ्यास करें (क से ह तक के वर्ण)
- 4. कोई एक कहानी चित्रों के माध्यम से लिखें तथा चार्ट भी बनाएँ।
- 5 व्याकरण 10 लिंग, 10 विलोम तथा 10 वचन कॉपी पर लिखें।
- 6. वाक्य प्रयोग अपनी पुस्तक के पाठों में से किन्हीं दस शब्दों के वाक्य बनाओ। SUPW: Make an object using papier-mâché or make a beautiful pen stand.

Drink lots of water, nimbu – pani, roohafza, eat lots of fruits, salad and healthy food.

Go for a walk in the park, visit your grandparents and enjoy your holidays. Have Fun!

- 1. Parents are requested to please check their wards homework.
- 2. You are also requested to contribute interesting charts, dance and computer room pictures or articles for Newsletter,

- (i) Blood group (ii) Eye sight (iii) Height and weight
- (iv) dental check-up and submit the report to class teacher.

Satbari, Chattarpur, New Delhi – 110 074

SUMMER HOLIDAY HOME ASSIGNMENT – (2016) CLASS - III

Note: All the homework consists of 20 marks each. So it is important to do homework (HHA). Use a separate notebook for each. Monthly Test in the second week of July, 2016.

YOGA

- 1. Do Yoga exercises everyday. Pranayam and Surya Namaskar.
- 2. Wish your family members 'Good Morning', 'Good Afternoon', 'Good Evening'.
- 3. Speak in English at home. Use the magic words 'PLEASE', 'SORRY', 'THANK YOU', 'EXCUSE ME'.

ENGLISH (Marigold – 3 NCERT)

- 1. Do handwriting daily one page.
- 2. Reading of Unit 1 to 5.

Write the new words 3 x (Poems and Lessons)

- 3. Make a 3 in 1 chart of Gender, Opposites, Past forms (10 each)
- 4. Make a beautiful chart of a poem.

(Roll No. 1 to 6) - Good Morning

(Roll No. 7 to 12) - Bird Talk

(Roll No. 13 to 16) - Little by Little/ Sea Song

(Roll No. 17 to 25) - The Balloon Man

- 5. Write + ing words or past forms of verbs (at least 20) on a chart.
- 6. Write articles, poems or jokes for you school magazine.
- 7. Read children's book, magic pot, champak.

SUBJECT: MATHS

Please make a project file for (HHA)

- 1. Write numbers from 2000 to 3000.
- 2. Numner names 4 digits
- 3. Practice Expanded form of Numbers between 1000 9999
- 4. Make 5 patterns OR 5 Rangoli using waste materials (match stick, pistachio peels, bindis, wool, cotton, glaze paper etc)
- 5. Make a chart of tables 1 to 20.
- 6. Do 5 Sums of addition (carry over) (3 and 4 digits daily)
 5 sums of subtraction (borrowing) (3 and 4 digits daily)

5 sums of Multiplication (2 digits)

EVS

- (a) Learn the difficult words of Lesson I, II, III and IV. Write the words three times each. Spell test after the holidays.
- (b) Write a short note on environment, how can we make our country clean, green and pollution free?
- (c) Make a model of any one house
 - (1) Kutcha (2) Pucca (3) Temporary (Tent, caravan, igloo)

General Knowledge

- (a) Choose any one country and write information about it. Like National symbols, National flower, bird, animal, language, emblem, song, anthem, fruit, game, currency, capital, how many states, national tree, flag, river in a project file.
 - (i) France (ii) Germany (iii) USA (d) Portugal
- (b) Write a paragraph or life sketch on any one famous personality of India and paste different pictures about her/him. Choose any one of the following (search google)
 - (i) Mirabai (ii) PT Usha (iii) Kabir Das
 - (iv) Swami Vivekanand (v) Sachin Tendulkar (vi) Mary J Kom

Note: This project contain marks so please do it.

विशय : हिन्दी

- 1 पाठ्य पुस्तक की किसी भी कविता को चार्ट पर लिखें तथा उसका चित्र भी बनाएँ।
- 2 दस—दस विलोम, लिंग तथा वचन कॉपी पर लिखें।
- 3 संज्ञा शब्दों का चार्ट बनाएँ। —व्यक्ति का नाम! जानवरों के नाम। फल फूल तथा सिक्जियों के नाम। शहरों तथा स्थानों के नाम
- 4 कहानी की पुस्तकें पढ़े तथा कोई एक कहानी कॉपी पर लिखें।
- 5. पाठ्य पुस्तक के पाठों में से शब्द लेकर किन्हीं दस शब्दों के वाक्य कॉपी पर लिखें।
- चित्रों के माध्यम से कहानी को चार्ट पर लिखें (व्याकरण की पुस्तक में से लिख सकते हैं।)

SUPW: Make a beautiful wall hanging.

Parents are requested to please check their wards homework.

- 1. Drink lots of water, nimbu pani, roohafza, eat fruits, salad and healthy food.
- 2. Go for a walk in a park. Visit your grandparents & enjoy your holidays.
- 3. Parents are requested to please check their wards homework.
- You are also requested to contribute interesting charts, dance and computer room pictures or articles for Newsletter,

- (i) Blood group (ii) Eye sight (iii) Height and weight
- (iv) dental check-up and submit the report to class teacher.

